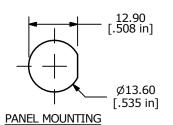
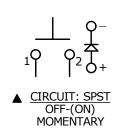
## SHEET 1 OF 1





Ø17.50

[.689 in]

	LED PARAMETER	FORWARD	FORWARD VOLTAGE	LUMINOUS	
-	LED PARAMETER	CURRENT	@ 20mA	INTENSITY	
	UNITS	mA	V	mcd	
	GREEN	20	2.2 - 2.7	130	
	OKELIV	20	2.2 2.7	130	

## NOTE:

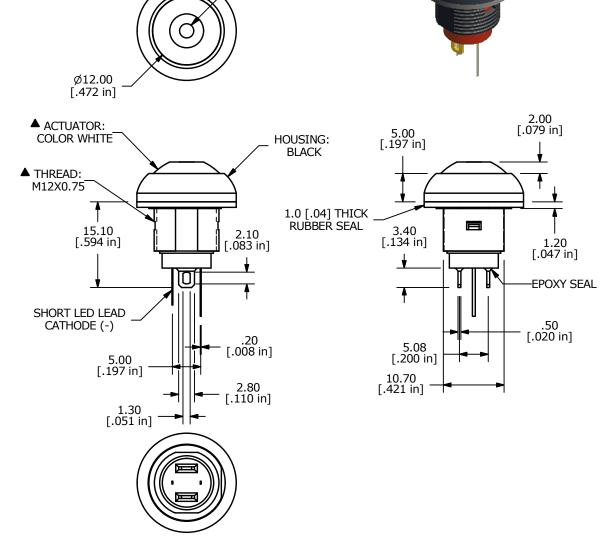
- 1. ALL DIMENSIONS IN MM [INCH]
- 2. GENERAL TOLERANCE: X.X=±0.4

 $X.XX = \pm 0.25$ 

- 3. TERMINAL NUMBERS FOR REF ONLY
- 4. CIRCUIT: SPST OFF-MOMENTARY ON
- 5. CONTACT MATERIAL: Gold over SILVER
- ▲ 6. RATING: 125mA @ 125 VAC

100mA @ 50 VDC

- 7. ELECTRIC LIFE: 500,000 CYCLES AT FULL LOAD
- 8. CONTACT RESISTANCE: 50 milli-OHM max. (INITIAL)
- 9. INSULATION RESISTANCE: 1,000 MEGA-OHM min. @ 500VDC.
- 10. DIELECTRIC STRENGTH: 1,000 VAC rms.
- 11. OPERATING FORCE: 350 gf +/- 150 gf
- 12. OPERATING TEMPERATURE: -30°C TO +85°C.
- 13. CONTACT BOUNCE: 10ms MAX.
- ▲ 14. TRAVEL: 1.5mm
  - 15. PANEL THICKNESS RANGE: 1.5 4.0 mm.
  - 16. ▲ DENOTES CRITICAL PARAMETER.
  - 17. 2011/65/EU (ROHS) COMPLIANT
  - 18. MAX MOUNTING TORQUE: 1.5 Nm APPLIED TO THE NUT
- ▲ 19. HARDWARE INCLUDED:
  - 1. T081101 LOCK WASHER (1)
  - 2. T081102 HEX NUT
  - (1)
  - 3. T081100 RUBBER SEAL (1)
  - 20. SEAL RATING: IP67 AT THE FRONT PANEL



WINDOW TO VIEW

**GREEN LED** 

Е	22442 ADDED BOTTOM VIEW		8/12/16	MJR		
D	D 21595 CHANGE NOTE 20: IP67 WAS IP65		9/25/14	EBP		
REV PCR NO DESCRIPTION		DATE	BY			

THE INFORMATION CONTAINED IN THIS DOCUMENT IS PROPRIETARY TO E-SWITCH AND IS NOT TO BE COPIED OR TRANSFERRED

(⇒ E+SWITCH°									
TITLE RP8100B2M1CEBLKWHTGRN									
SCALE 3:2	DATE 3/25/2009	DR BLR	DWG ST081039	REV E					